
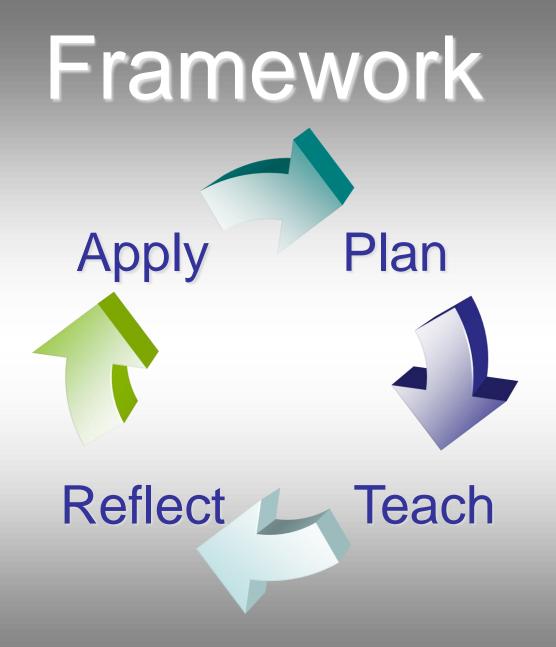
Effective Conducting: K.I.S.S.



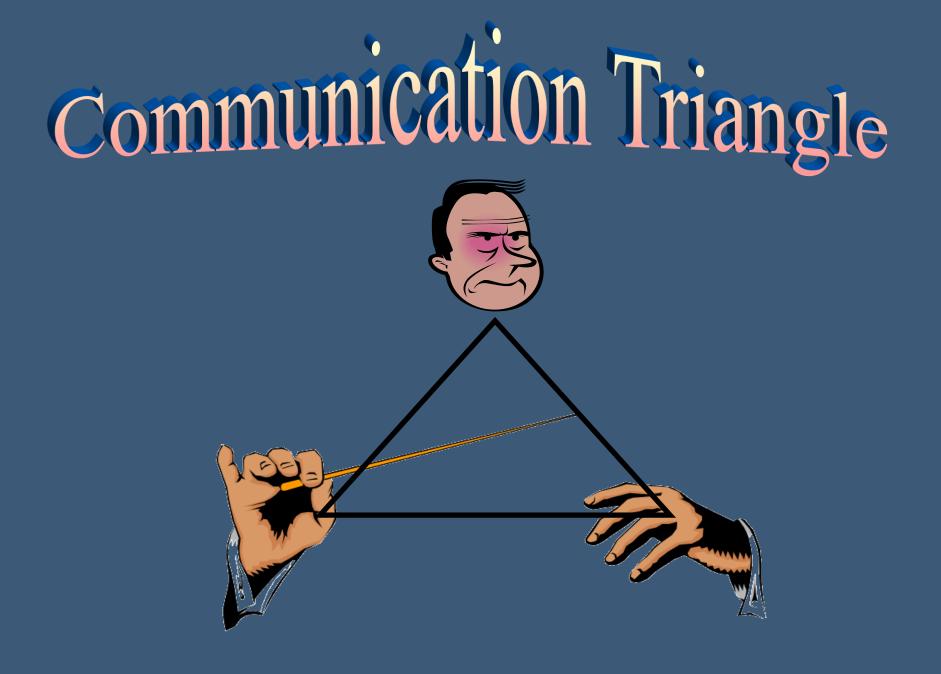
Dr. Frank C. Tracz Director of Bands Kansas State University



Technique "Exercises"

- 1. Paint Brush, "Ma Green"
- 2. Breathing in Rhythm
- 3. Stick Flicks
- 4. Space Taps
- 5. "Quarter" on Top of Hand
- 6. "Psycho" Conducting





Conducting "Box"

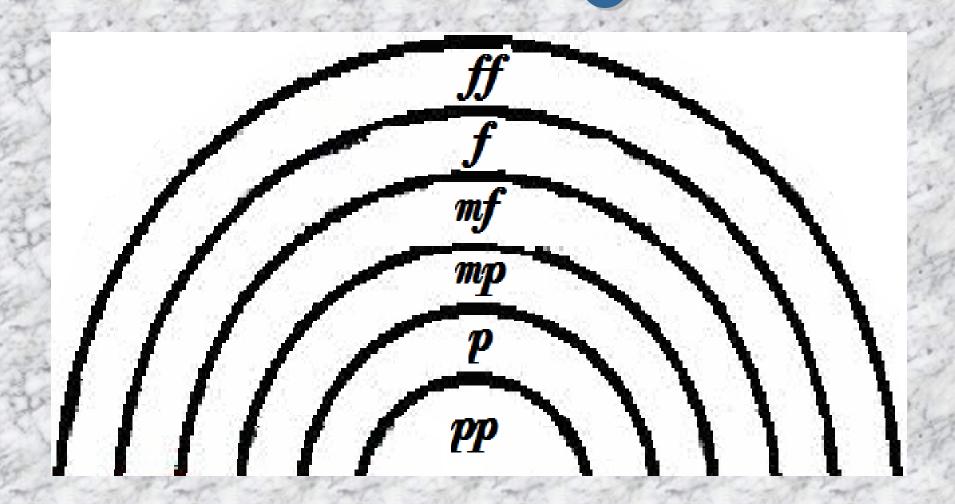
Top Extreme

Left Extreme

Right Extreme

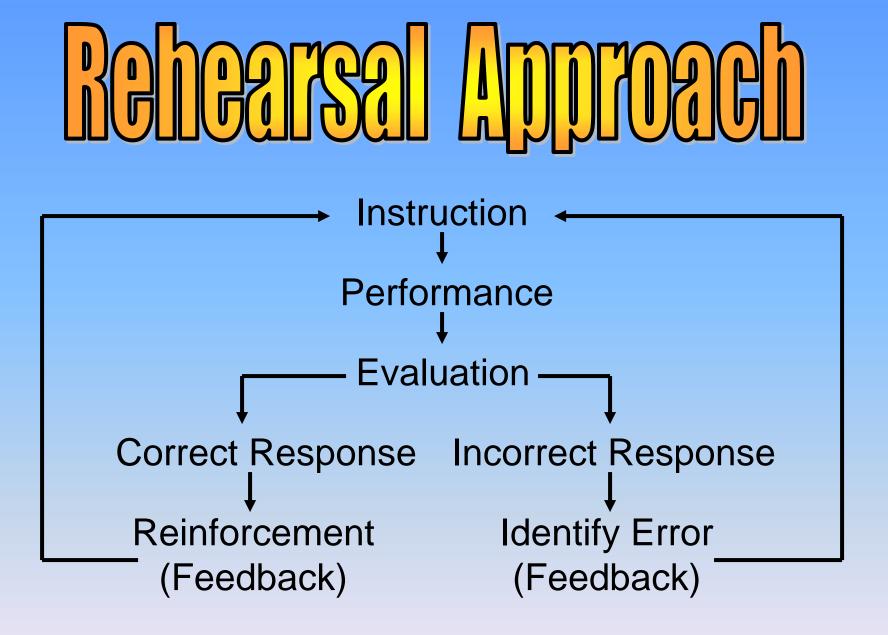
Focal Point

Conducting Arcs

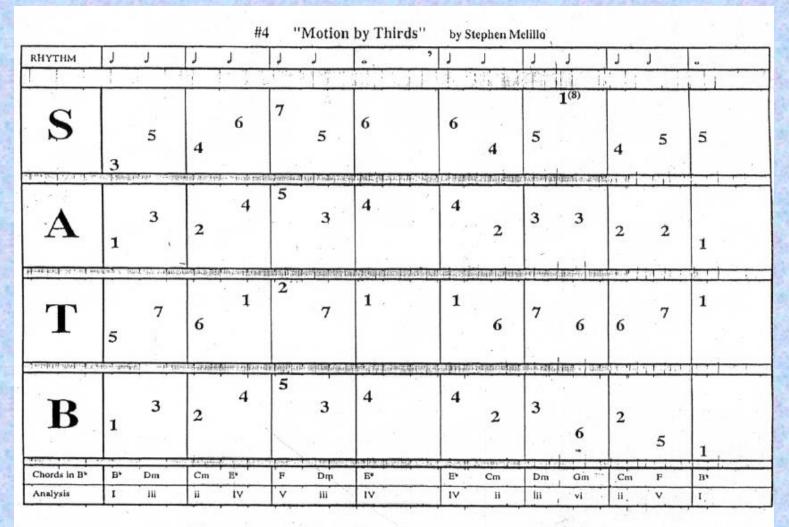


Macro-MeroAransis

Title:	Composer/Arranger Page:1														Page:1					
Measure #	1	2	3	4	5	6	7	8	9	10	11	12	13	14	15	16	17	18	19	20
Form																				
Phrase																				
Structure		-		-										_						
Tempo																				
Dynamics																				
Meter/ Rhythm																				
Tonality																				
Harmonic Motion																				
Orchestration																				
General Character																				
Means for Expression																				
Conducting Concerns/ Rehearsal Considerations																				

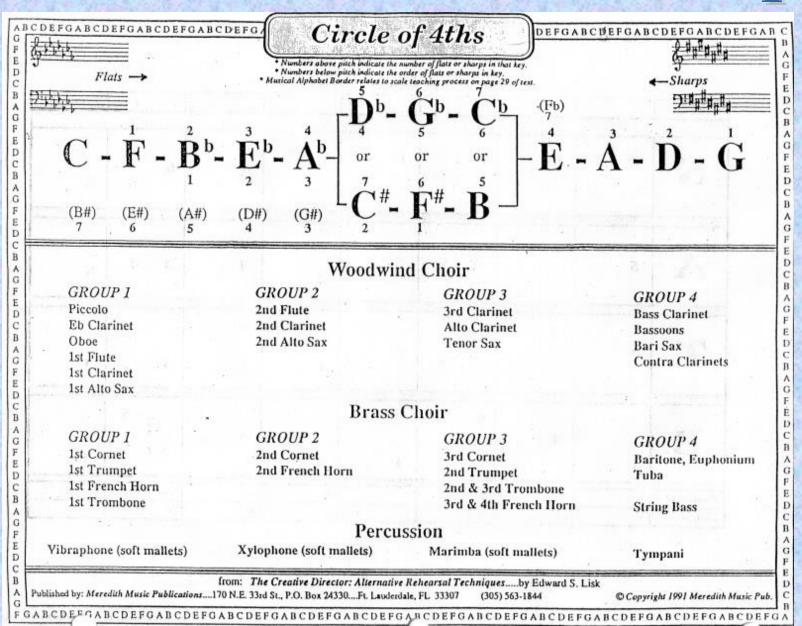


Melillo Exercises





Circle of 4thsWarm-Up




Thompson's Top Ten Rehearsal Redundancies

- 10. Make interesting note shapes.
- 9. Teach good section habits.
- 8. Never play a long note without doing something.
- 7. Be Precise and specific with articulations.
- 6. Become obsessed with bass motion
- 5. Learn to be a lover of releases (not cut-offs)
- 4. Fight to minimize sharpness.
- 3. If you play what's on the page, you'll be wrong.
- 2. Rhythm is not negotiable, it is right or wrong. If It's close, its wrong.
- 1. Find reasons (any reasons) to play softer.



- Frank Tracz, Ph.D.
- Director of Bands
- Kansas State University



225 McCain Auditorium Manhattan, KS 66506-4703 (785) 532-3816 Fax: (785) 532-3817 ftracz@ksu.edu